

2006 Gender Quick Facts Cosmetic Plastic Surgery

Department of Public Relations 444 East Algonquin Road, Arlington Heights, IL 60005-4664 **Phone** 847-228-9900 **Fax** 847-228-7485 **Email** media@plasticsurgery.org **Website** www.plasticsurgery.org

FEMALE

9.9 million cosmetic procedures

9% ★ from 2005

55% ★ from 2000 to 2006

90% of all cosmetic surgery patients

Surgical Cosmetic Procedures

1.6 million cosmetic surgical procedures

55% ★ in breast augmentation from 2000 to 2006

20% **■** in facelifts from 2000 to 2006

96% ★ in breast lifts from 2000 to 2006

Minimally-Invasive Cosmetic Procedures

8.3 million minimally-invasive cosmetic procedures

70% from 2000 to 2006

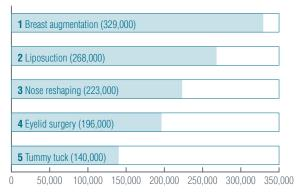
449% ★ in Botox[®] from 2000 to 2006

58% ★ in hyaluronic acid injectables from 2005 to 2006

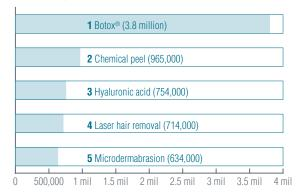
22% ■ in cellulite treatment from 2005 to 2006

Top Five Female Cosmetic Procedures

Surgical



Minimally-Invasive



MALE

1.1 million cosmetic procedures

8% **f** from 2000 to 2006

7% ♣ from 2005

9% of all cosmetic surgery patients

Surgical Cosmetic Procedures

256,000 surgical procedures

22% ★ in male breast reduction

39% ■ in facelifts from 2000 to 2006

32% ■ in liposuction from 2000 to 2006

Minimally-Invasive Cosmetic Procedures

851,000 minimally-invasive procedures

7% ♣ from 2005 to 2006

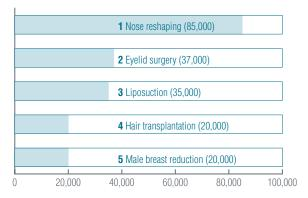
85% ★ in hyaluronic acid injectables from 2005

51% ♣ in chemical peels from 2000 to 2006

9% ■ in Botox[®] from 2005

Top Five Male Cosmetic Procedures

Surgical



Minimally-Invasive

